

# HIGH SPEED INTERNET Set-up Walkthrough

\*DISCLAIMER\*: This walkthrough is strictly for Standard WIFI Connections.

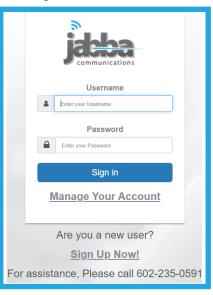
Any other connections please call Customer Support at 602-235-0591

or email support@jabbacom.com.

All new users **MUST BE ON-SITE** as billing starts immediately after signup.

- Open the Devices WIFI setting and search for "JabbaPineCountry"
- 2. A pop-up will appear. If it does not appear be sure you're using a device that allows pop-ups, such as a laptop or smartphone and you have enough signal strength.
- 3. Click the "Sign Up Now!" Button.
- 4. Select the package you wish to have access to.
- 5. Confirm the package you selected and click **Next**.

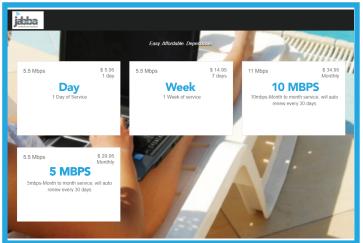
### Step 3



### Step 5



### Step 4

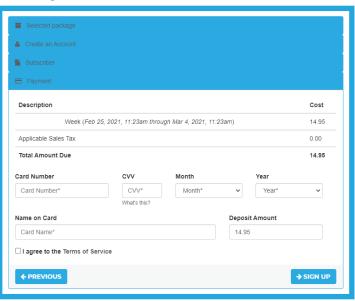




## HIGH SPEED INTERNET Set-up Walkthrough

- 6. Create a username and pasword and click Next.
- 7. Fill in all your information and click **Next**.
- 8. Fill in your payment information and click **Sign Up**.
- 9. Review your receipt, Login and start browsing!

### Step 8



#### Step 6

Create an Account		
Username		
xxx-xxxxxxxx123		
Password	Confirm Password	
<b>←</b> PREVIOUS		NEXT -
Subscriber		

### Step 7

irst Name		M.I.	Last N	Last Name		
First Name*		M.I.	Last	Name*		
Country						
United States					,	
Address 1						
Address 1*						
Address 2						
Address 2						
City	State			Zip		
City*	Stat	ie*	~	Zip*		
Company						
Company						
Phone		Em	nail Address			
		E	Email*			
Phone Number*						
Phone Number*  This is also my billing conta	act					

If you have any questions or trouble setting up your account, please contact our customer support team at 602-235-0591 or send an email to support@jabbacom.com